

2643 Soonest Express Co. Ltd.

We are Professional

Prompt
Passionate
Progressive!

Limitation of Liabilities



- This presentation contains predictive information released from the company' s internal and external sources.
- The actual operating results, financial condition and the business prospects may be different from these forecast due to various reasons beyond the company' s control.
- The prospects in this presentation only reflect the company's view for the future to date. The company will not be hold responsible for any changes or updates on these views.

Company Profile



Established	Feb. 13,1984	Stock code : 2643	
IPO	Mar. 4, 2016		
Chairman	C. M. Ku		
General Manager	Kang Y. Sun		
Capital Investment	NTD 262,300,000		
Address	4F, No. 34, Rui Guang Rd., Taipei 114, Taiwan.		
Services	Integrated Logistics: Air/ Ocean Freight Forwarding Customs Declaration Warehouses Transportation and Delivery		
Worldwide Network 承攬 海空聯運 進出口報	Offices:18, Warehouses	: 9	

Worldwide Network





Services (Ocean /Land/Air) EXPRESS Co., LTD.



Becoming Best Logistics Solutions Provider for our Customers

海空運承攬 | 海空聯運 | 進出口報關 | 國際快遞 公司網址: www.soonest.com

5

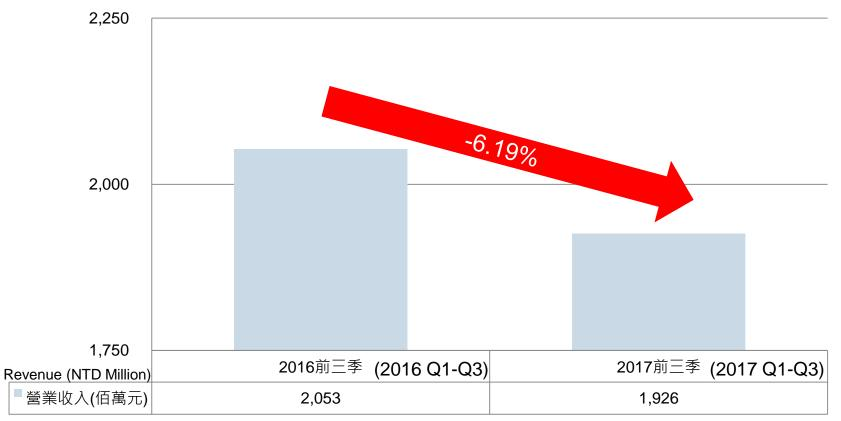


2017 Q1-Q3 Performance

Consolidated Revenue



營業收入(佰萬元) Revenue (NTD Million)



Product Revenue



Air Freight Services **Ocean Freight Services** Other Services 450,000 400,000 350,000 300,000 營業收入金額 250,000 200,000 150,000 100,000 50,000 空運服務 海運服務 其他服務 **2016Q3** 422,527 116,661 142,856 ■ 2017Q2 401,142 123,779 109,487 **2017O3** 413,844 108,776 138,262

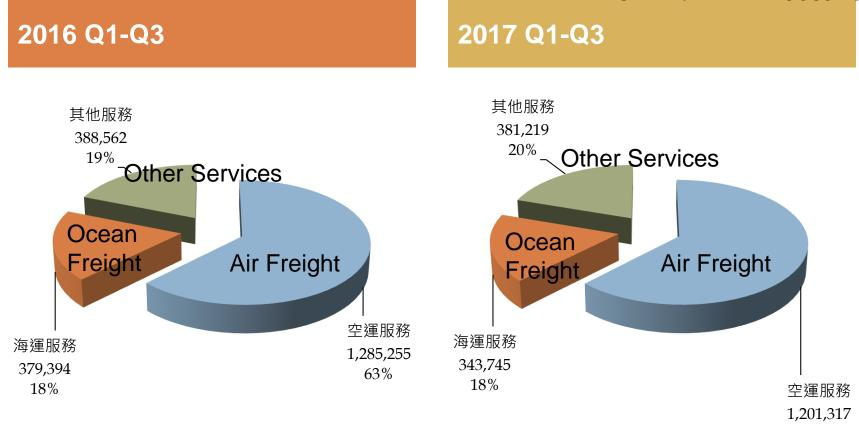
Product Revenue

UNIT: NTD Thousand

Product Ratio (Revenue) Somest EXPRESS CO., LTD.



UNIT : NTD Thousand

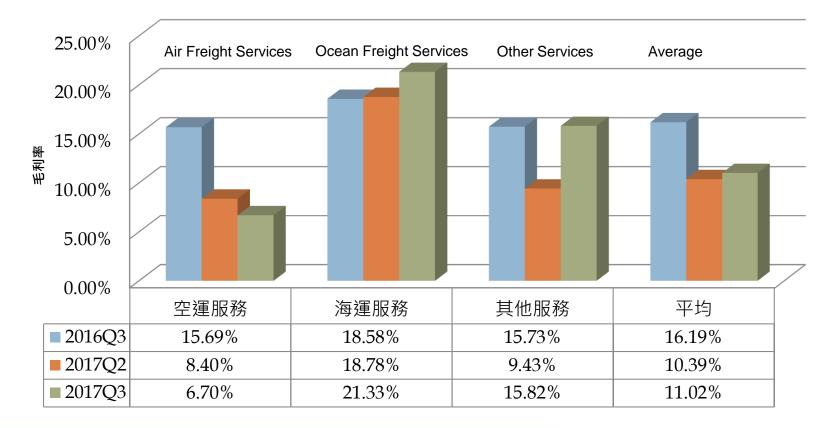


62%

Product Gross Margin



毛利率(%)



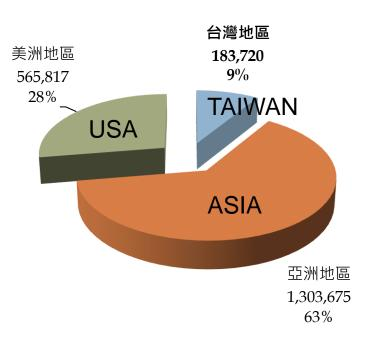
Area Ratio (Revenue)

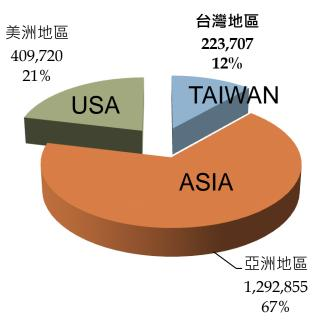


UNIT : NTD Thousand

2016 Q1-Q3

2017 Q1-Q3





Operating Performance Source -Various Ratio



18.00 Gross Margin (%) Net Profit (NTD 10 Million) 16.00 Net Profit Margin (%) EPS (NTD) 14.00 12.00 10.00 8.00 6.00 4.00 2.00 _ 毛利率 (%) 營業淨利率(%) 淨利(仟萬元) EPS (元) 2016 Q1-Q3 ■₂₀₁₆前三季 15.77 8.19 11.36 4.51 2017上半年度 10.46 2.72 1.89 0.72 2017 H1 2017 Q1-Q3 2017前三季 10.66 3.06 1.36 3.57

Operating Performance Source EXPRESS Co., LTD.

13

海



Categories		2015	2016	2017 Q1-Q3
Capital Structure	Debts Ratio (%)	53.01	40.30	45.17
Liquidity	Current Ratio (%)	188.33	259.72	232.92
Operating Performance	Average Collection Turnover (Times)	5.48	5.41	5.37
Profitability	Return on Total Assets (%)	9.74	13.11	4.45
	Return on Equity attributable to Shareholders of the Parent (%)	20.84	24.37	7.71
	Net Margin (%)	3.22	4.74	1.85
	EPS (NTD)	4.08	5.27	1.36

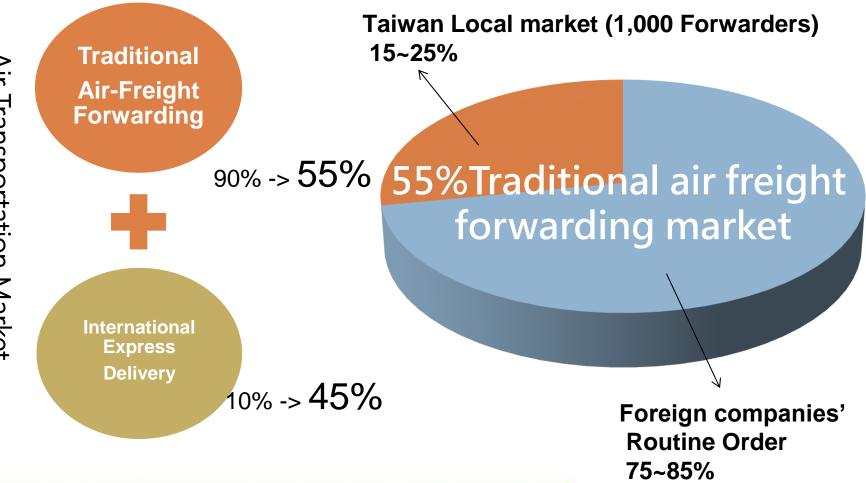


14

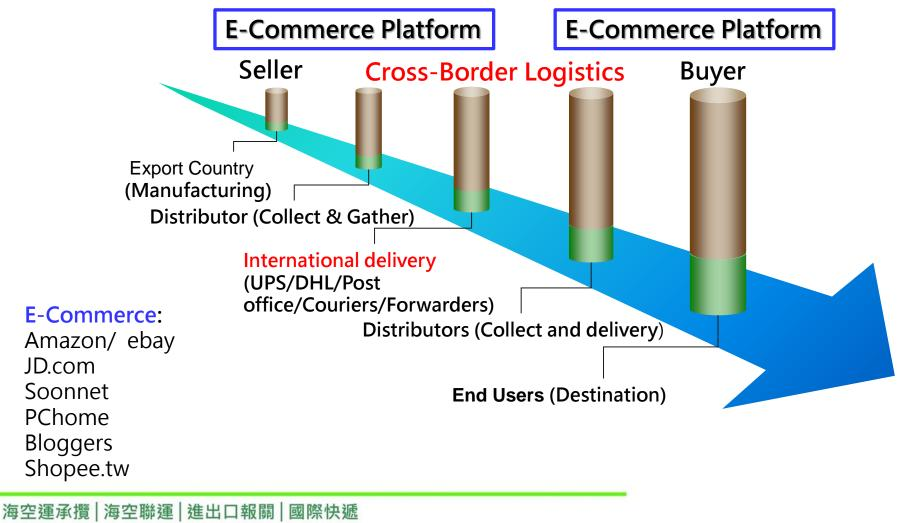
Change of Business Structure

Blue Ocean Strategy- Secure EXPRESS CO., LTD.

15



Change of International Tradimg.

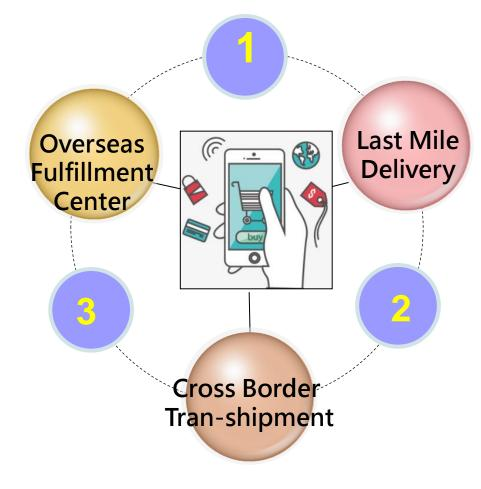


公司網址:www.soonest.com器



Future Development

Three Major Development EXPRESS CO., LTD.



Key Points

- 1. Last Mile Delivery
 - Pilot City: Singapore
 - Others: Hong Kong & Taiwan

2.Cross-Border Tran-shipment

Delivery

- Became necessary due to the demand on International parcel delivery
- Increment of Taiwan's air freight volume and revenue

3.Overseas Fulfillment Center

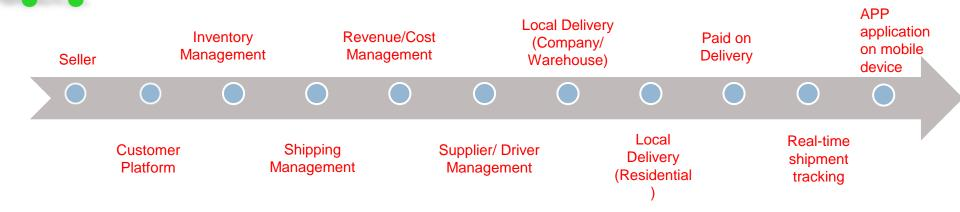
- Became distribution center for overseas parcel delivery
- Solving problems on inventory and laboring for small e-commerce businesses

1. Last Mile Delivery---GLS VS. LMS



Provides B2B Cargo Management System

Provides B2B 、B2C、C2C、C2B Cargo Management System



海空運承攬 | 海空聯運 | 進出口報關 | 國際快遞 公司網址:www.soonest.com

GLS

19

Singapore International Parcel Delivery



- Renting new warehouse for new e-commerce business starting Sept. 2017.
- Handled 60-100 deliveries per day up to end of Jul., 2017. Handled 300 deliveries daily by the end of Oct., 2017 Increase 3-5 times by Q3.
- Customers' trace and track the goods with our selfdeveloped system (LMS).

Last Mile System



Self-developed APP Support IOS / ANDRIOD Real time Trace & Track

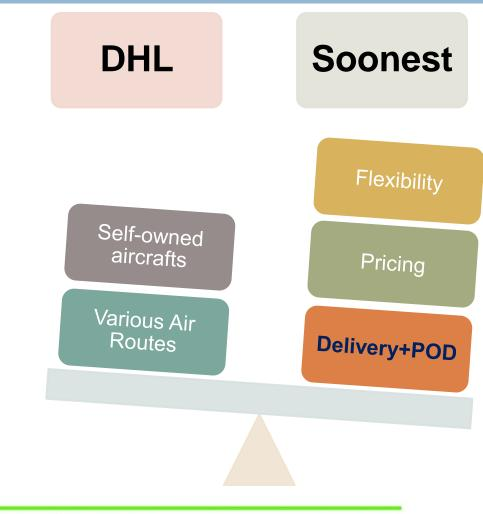
Seller
 Buyer
 Driver and Delivery Interfaces





Soonest's Competitivenes Eness Co., LTD.





2) Cross-Border Parcel Transit in Jones Co., LTD

Korea

lapan

Taiwan

Modulated work flow for transhipment from Taiwan to all over the world. From handling 4,000~10,000

SA:N.Y. **`**

LF. 丶 L.A. 丶

Chicago

shipments to 25,000~40,000 shipments per day. Increasing job opportunity and cargo volume at Taoyuan International Airport.

3)Fulfillment Centers in the USA Warehouse System

Process



Warehouse in L.A.





Future Development-Cross

Best logistics service provider of cross-border e-commerce

