

2643 Soonest Express Co. Ltd.

We are Professional

Prompt
Passionate
Progressive!

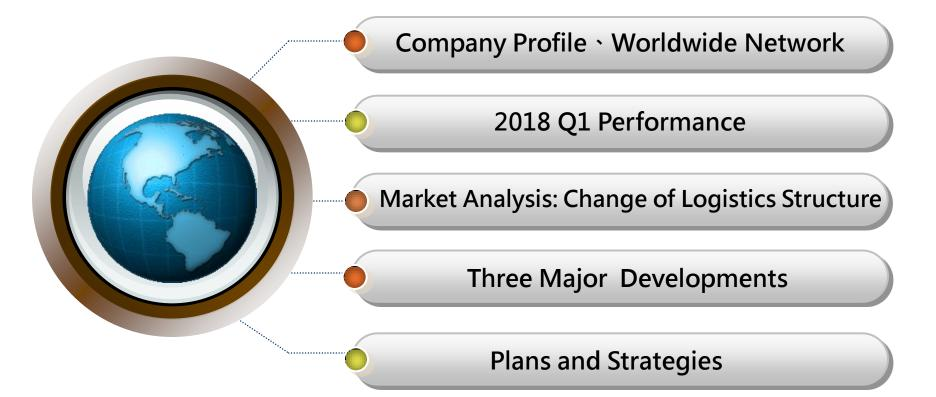
Limitation of Liabilities



- This presentation contains predictive information released from the company's internal and external sources.
- The actual operating results, financial conditions and the business prospects may be different from these forecast and the reasons may due to various risks beyond the company' s control.
- The prospects in this presentation only reflect the company's views for the future to date. The company will not be hold responsible for any changes or updates on these views.

Content





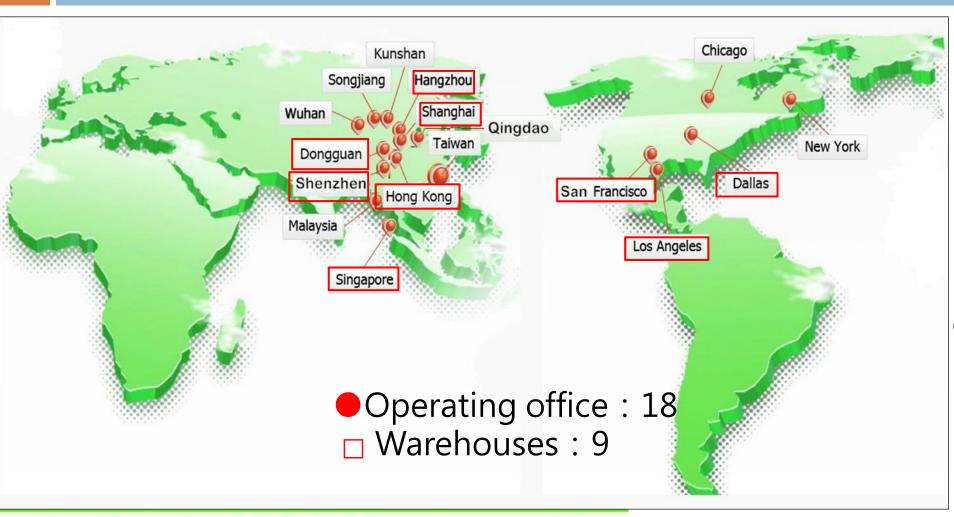
Company Profile



	Established	Feb. 13,1984	Stock code : 2643	
	IPO	Mar. 4, 2016		
	Chairman	C. M. Ku		
	General Manager	Kang Y. Sun		
	Capital Investment	NTD 262,300,000		
	Address	4F, No. 34, Rui Guang Rd., Taipei 114, Taiwan.		
	Services	Integrated Logistics: Air/ Ocean Freight Forwarding Customs Declaration Warehouses Transportation and Delivery (Integrated Logistics)		
海空運 公司網	Worldwide Network 小現「伊工物院生」在山口和 址:www.soonest.com	Offices:18, Warehouses: 9		

Worldwide Network

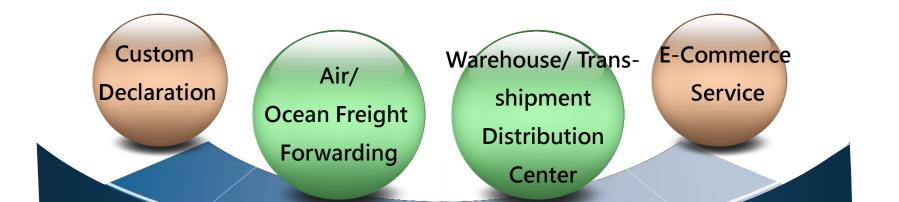




海空運承攬 | 海空聯運 | 進出口報關 | 國際快遞 公司網址: www.soonest.com

5

Services (Ocean /Land/Air) Somest EXPRESS Co., LTD.



Integrated Logistics Becoming Best Logistics Solutions Provider for our Customers



2018 Q1 Performance

Consolidated Revenue





Product Revenue

394,971



產品別比較 UNIT: NTD Thousand Air Freight Services Other Services **Ocean Freight Services** 600,000 500,000 400,000 金額 營業收入 300,000 200,000 100,000 空運服務 海運服務 其他服務 **2**017Q1 386,331 125,482 119,178 ■ 2017Q4 97,026 502,935 135,421

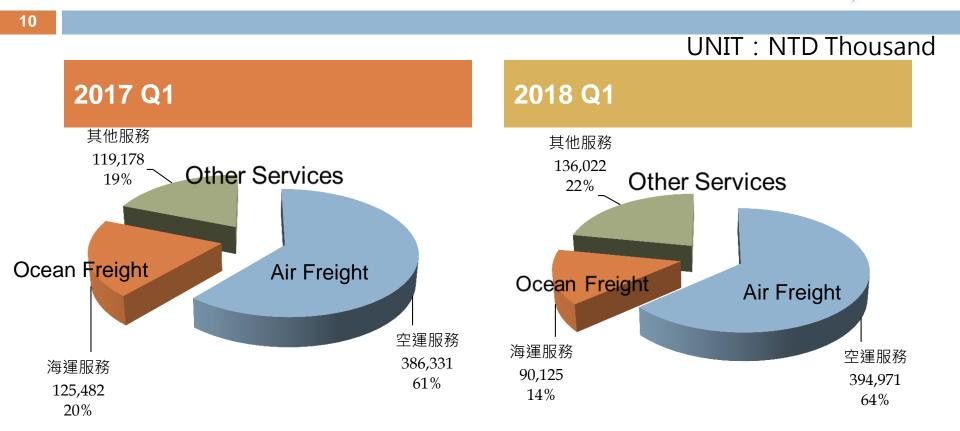
90,125

136,022

海空運承攬 | 海空聯運 | 進出口報關 | 國際快遞 公司網址: www.soonest.com

2018Q1

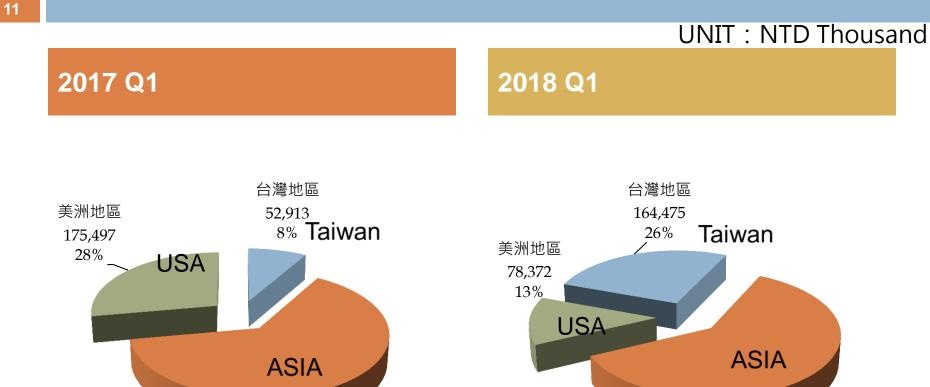
Product Ratio (Revenue) Somest EXPRESS Co., LTD.



Air Freight: **†** 3% · Other Services: **†** 3% · Ocean Freight: **↓** 6%

Area Ratio (Revenue)



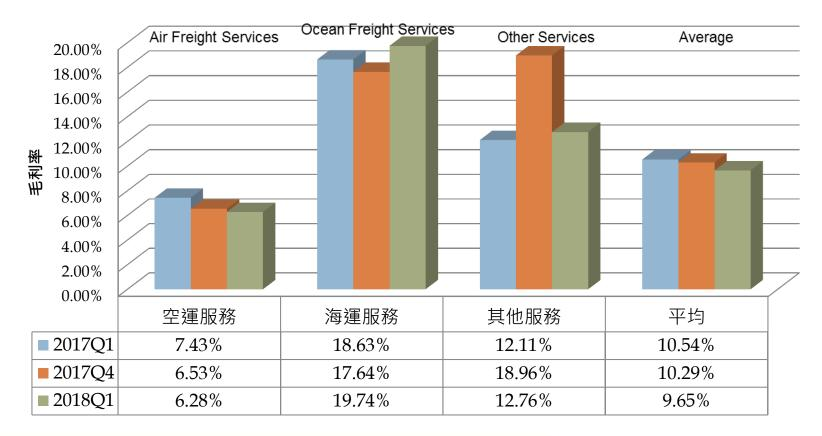


亞洲地區 402,581 64% ASIA 亞洲地區 378,261 61%

Product Gross Margin



毛利率(%)



Operating Performance Source -Various Ratio



12.00 Gross Margin (%) Net Profit Margin (%) Net Profit (NTD 10 Million) EPS (NTD) 10.00 8.00 6.00 4.002.00 毛利率(%) 營業淨利率(%) 淨利(仟萬元) EPS (元) **2017Q1** 10.54 2.80 0.47 1.23 2017 2017年度 10.55 3.31 5.69 2.17 2018Q1 2.35 9.65 1.11 0.42

Operating Performance Source EXPRESS Co., LTD.

14

海



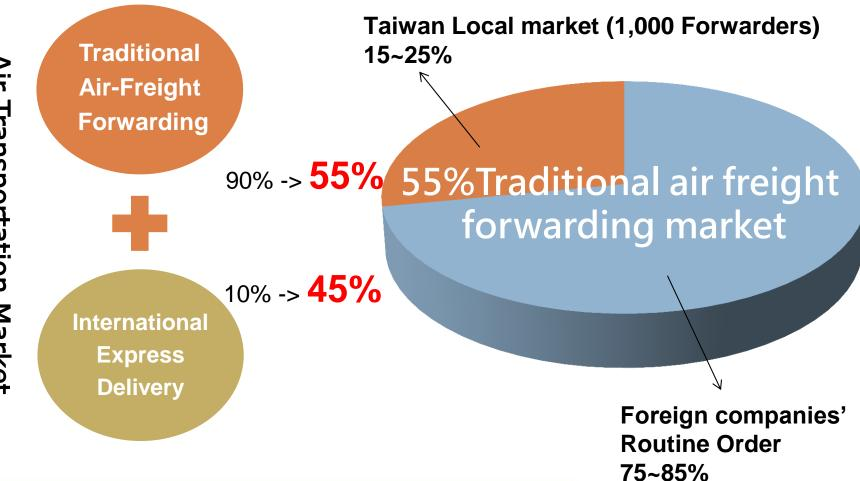
Categories		2016	2017	2018 Q1
Capital Structure	Debts Ratio (%)	40.30	45.56	42.49
Liquidity	Current Ratio (%)	259.72	234.72	257.80
Operating Performance	Average Collection Turnover (Times)	5.41	5.32	5.47
	Return on Total Assets (%)	13.11	5.26	4.25
Profitability	Return on Equity attributable to Shareholders of the Parent (%)	24.37	9.12	7.39
	Net Margin (%)	4.74	2.14	1.79
5	EPS (NTD)	5.27	2.17	0.42



Change of Logistics Structure

Blue Ocean Strategy- Secure EXPRESS CO., LTD.

16



Diversified Logistics Support EXPRESS Co., LTD.



海空運承攬 | 海空聯運 | 進出口報關 | 國際快遞 公司網址:www.soonest.com

17



Future Development

Three Major Developments





1. Last Mile

- Pilot City: Singapore

19

- Others: Hong Kong & Taiwan 2. Cross-Border Trans-shipment Delivery -Necessary due to demand on International parcel delivery -Increment of Taiwan's air freight volume and revenue

3. Overseas Fulfillment Center

- Became distribution center for overseas parcel delivery - Solving problems on inventory and laboring for small e-commerce businesses

1) Singapore International Sourcest Parcel Delivery



TRACK

Support IOS / ANDRIOD Real time Track & Trace Customers' parcel track and trace with self-developed system (LMS).

EXPRESS CO., LTD.

2) Cross-Border Parcel Transit



EXPRESS CO., LTD


3)Fulfillment Centers in the USA Warehouse System



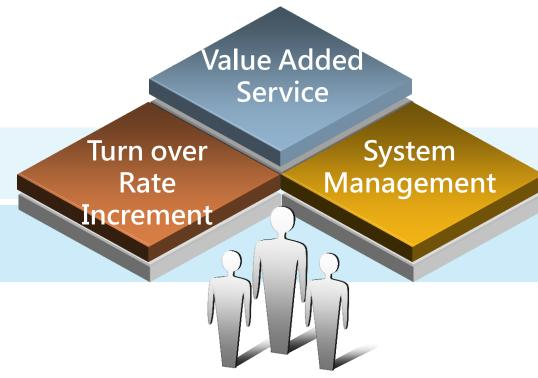
Warehouse in L.A.



23



Hong Kong Logistics Hub Somest – INCREASE PROFIT MARGIN



Fully-developed Trans-shipment Hub to be the most complete and efficient logistics platform provider.

海空運承攬 | 海空聯運 | 進出口報關 | 國際快遞 公司網址: www.soonest.com

24

Development Plan -Cross-Border Logistics Solution

Best logistics service provider of cross-border e-commerce

